

Features & Benefits

- Designed for high-performance convection cooling of power LEDs, COB modules and LED engines
- Thermal resistance range Rth 5.1 6.9°C/W Cooling performance up to 13.2W (see thermal details)
- Diameter 50mm base
- Standard heights 30 40 50 mm Overall height can be customized from 10 to 60 mm
- Standard base thickness 5 mm Other base thicknesses on request
- Easy base plate customisation with mounting holes, cable guidance, reflector mounting options,...
- Forged from highly conductive aluminum with 98 round pins for maximum cooling surface Better performance under tilted positions compared to extruded LED heat sinks
- Standard colors clear anodised black anodised

Order Information

Thermal Interface Material

Please make sure to apply a high thermal conductive material between the heat sink base and the LED engine with an applied thickness between 0.1mm and 0.2mm

Advised materials:

- Thermally Conductive Grease High performance, more difficult to apply and control the thickness Example Laird Technologies Tgrease 880
- Thermal Gap Filler Pad with eletrical insulation Medium to high performance, easy to apply Example Laird Technologies Tgard 500-A1
- Phase Change Thermal Interface Material This material applies like a thermal pad but becomes fluid and creates a perfect wetting at the first heating cycle Extra high performance, easy to apply Example Laird Technologies TPCM 585

Not using a suitable thermal conductive material will lead to either an insufficient wetting area or a high thermal resistance between LED engine and heat sink base both immediately resulting in an extra temperature increase of the LED junction

We do not advise the use of double sided thermal tapes without using extra mounting screws to create pressure

Thermal gap filler pads and phase change pads can be pre-applied by MechaTronix with specific cutting designs


No.818, Dashun 2nd Rd., Sanmin Dist., Kaohsiung City 80787, Taiwan sales@mechatronix-asia.com www.led-heatsink.com www.mechatronix-asia.com Tel: +886-7-381-5892 Fax: +886-7-383-9293 VAT: 28600841



Example: LPF50A30-5-B







Product Details



- *1 3D files are avaliable in ParaSolid, STP and IGS on request
- *2 The thermal resistance Rth is determined with a calibrated heat source of 30mm x 30mm central placed on the heat sink, Tamb 40° and an open environment.

Reference data @ heat sink to ambient temperature rise Ths-amb 50°C The thermal resistance of a LED cooler is not a fix value and will vary with the applied dissipated power Pd

*3 Dissipated power Pd. Reference data @ heat sink to ambient temperature rise Ths-amb 50°C The maximal dissipated power needs to be verified in function of required case temperature Tc or junction temperature Tj and related to the estimated ambient temperature where the light fixture will be placed Please be aware the dissipated power Pd is not the same as the electrical power Pe of a LED module

To calculate the dissipated power please use the following formula: Pd = Pe x (1-nL)


- Pd Dissipated power
- Pe Electrical power
- ηL = Light effciency of the LED module

Notes:

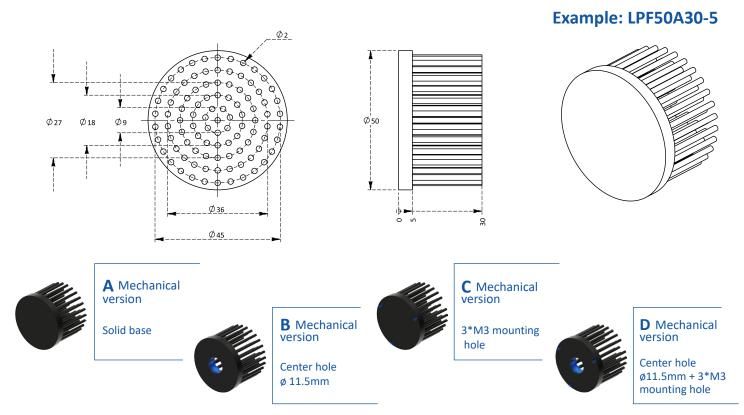
- MechaTronix reserves the right to change products or specifications without prior notice.
- Mentioned models are an extraction of full product range.
- For specific mechanical adaptations please contact MechaTronix.

No.818, Dashun 2nd Rd., Sanmin Dist., Kaohsiung City 80787, Taiwan sales@mechatronix-asia.com www.led-heatsink.com www.mechatronix-asia.com Tel: +886-7-381-5892 Fax: +886-7-383-9293 VAT: 28600841





Drawings & Dimensions



Mechanical version A is the standard model and is kept in stock for fast sample delivery or adaptation to your needs Afterwork on this stock model will be done by CNC what results in non-anodised holes and areas - average lead time for afterwork 2 weeks Mechanical versions B/C/D are for illustration only to show possible mechanical adaptations and are not related to any specific brand or model outline design and mounting pattern - MOQ for these models is 1000pcs from production with lead time 6 weeks Please see also the standard available brand specific LED Pin Fin heat sinks under the related brands


Examples of customised pin fin heat sinks:

3/4

Page







Thermal Data

The thermal performance of a LED cooler, expressed as Thermal Resistance Rth in K/W (or °C/W) tells you how many degrees Kelvin (or Celsius) the base of the LED cooler will incline per Watt of dissipated power Pd.

This dissipated power Pd is the heat loss a LED package or LED COB/LOB will create besides the efficient light generation. Typically for white LED packages the efficiency varies with the color CCT and the CRI – values here below can be taken as a rule of thumb for white LED packages (phosphor corrected blue light)

CCT 4000 - 7000 and CRI 70 - 80 -> 35% efficiency -> 65% heat loss CCT 2700 - 3000 and CRI 85 - 97 -> 30% efficiency -> 70% heat loss

For other LED packages like horticulture specific wave lengths or UV, we recommend you to look up the thermal efficiency in the datasheet or contact the supplier.

Keep in mind that for horticulture LED packages, example 660nm Deep Red, the thermal losses are drastically lower and can be as low as 40%, meaning you could almost use double the electrical power Pe on the same LED cooler for the same temperature rise dT.

Next the Thermal Resistance Rth is not a fix value – the nominal value we declare corresponds with a 50°C temperature rise – The table below explains the thermal resistance Rth for various dissipated power values. In this way you can completely predict the temperature you are going to get in your LED luminaire.

In this way you can completely predict the temperature you are going to get in your LED luminal

Difficulties figuring it out – just let us know and our engineers will do the math for you.

Pd = Pe x (1-ŋL)			LED Light efficiency, ηL (%)			Heat sink to ambient thermal resistance R _{hs-amb} (°C/W)			Heat sink to ambient temperature rise T _{hs-amb} (°C)		
		17%	20%	25%	LPF50A30	LPF50A40	LPF50A50	LPF50A30	LPF50A40	LPF50A50	
Dissipated Power Pd(W)	3	Electrical Power Pe(W)	3.61	3.75	4	8.8	7.0	7.0	26	22	21
	5		6.02	6.25	6.67	7.6	6.5	6.1	38	33	30
	7		8.43	8.75	9.33	7.0	6.0	5.6	49	42	39
	10		12.05	12.5	13.33	6.4	5.5	5.0	64	55	50
	15		18.07	18.75	20	-	-	4.5	-	-	68

Heat sink to ambient temperature rise Ths-amb (°C) LPF50A30 _____ LPF50A40 _____ LPF50A50 70 60 50 40 30 20 10 2 Δ 6 8 12 14 0

Dissipated Power Pd(W)

No.818, Dashun 2nd Rd., Sanmin Dist., Kaohsiung City 80787, Taiwan sales@mechatronix-asia.com www.led-heatsink.com www.mechatronix-asia.com Tel: +886-7-381-5892 Fax: +886-7-383-9293 VAT: 28600841

